How to Request a Transcript

Class of 2024

Where is my transcript?

You can find your **unofficial transcript** by accessing the student portal on Aspen/X2. Please take a few moments to look it over carefully, check for errors, and think about what you need to accomplish this year to fulfill your graduation requirements.

Your school counselor is here to support you. We will also review your transcript and remaining graduation requirements.

However, it is your responsibility to let us know right away if you see any errors on your transcript. It is essential that your transcript be accurate because it will be sent to colleges and professional organizations.

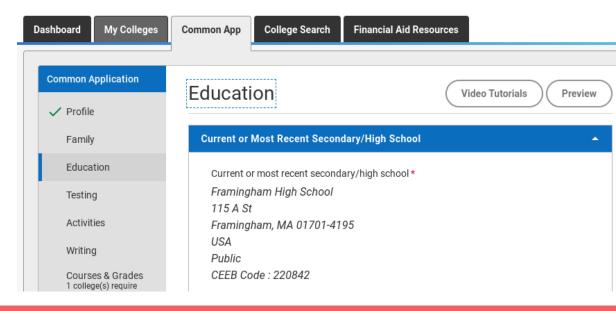
Students applying to twoyear and four-year schools need FHS to send their official transcripts as part of their application.

BEFORE you request your transcript:

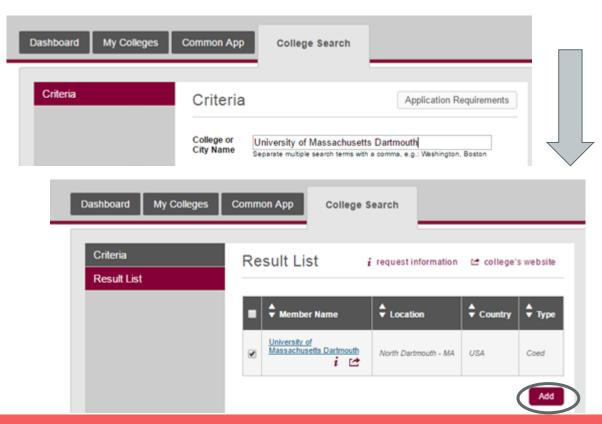
- Create an account at <u>www.commonapp.org</u>
- Complete part of the "Education" section on www.commonapp.org
- Electronically sign the "Family Educational Rights and Privacy Act (FERPA)" on www.commonapp.org
 - This step authorizes FHS to share your transcript and letters of recommendations with colleges

Education Section on www.commonapp.org

- Add Framingham High School as your "Current or Most Recent School"
- Date of Entry: August 2020
- Filling in these two pieces is enough to sign the FERPA agreement

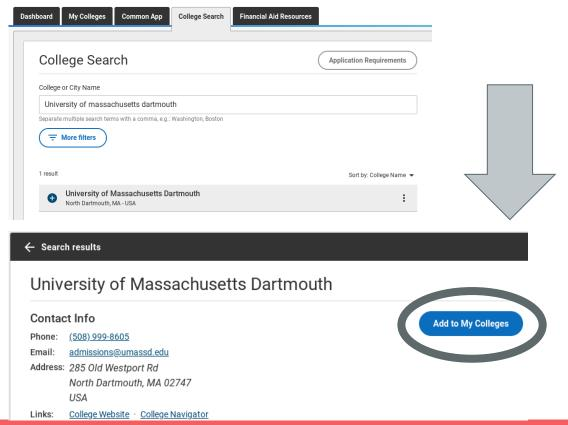


Step 1: Add any college to your list through the "College Search" tab



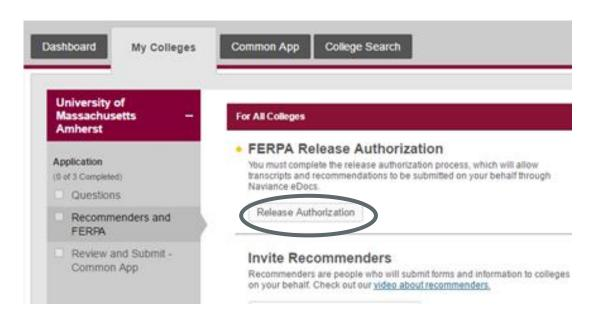
Note: You can add any college here even if you're not going to apply to that school. This will probably be true for some of you that do not have schools who use the Common Application. You can always add one to sign the FERPA and add as many schools as you need later!

Add any college to your list through the "College Search" tab



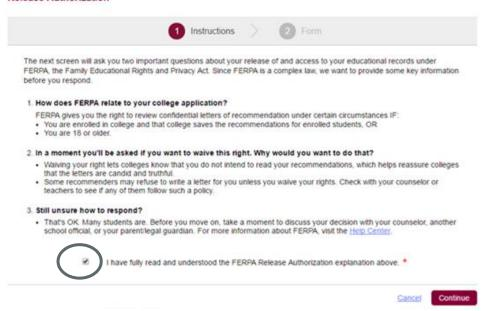
Note: You can add any college here even if you're not going to apply to that school. This will probably be true for some of you that do not have schools who use the Common Application. You can always add one to sign the FERPA and add as many schools as you need later!

Step 3: On the "My Colleges" Tab, click on your college and then click on "Recommenders and FERPA. After that, click "Release Authorization"



"Releasing Authorization" means that Framingham High School can send your colleges your Transcript and your Letters of Recommendation.

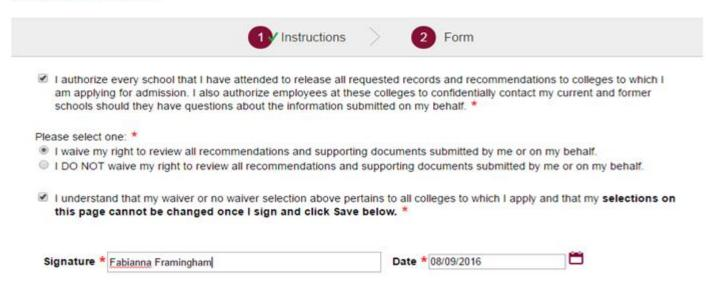
Release Authorization



Check off the box that says "I have fully read and understand the FERPA Release Authorization Explanation Above" and click continue.

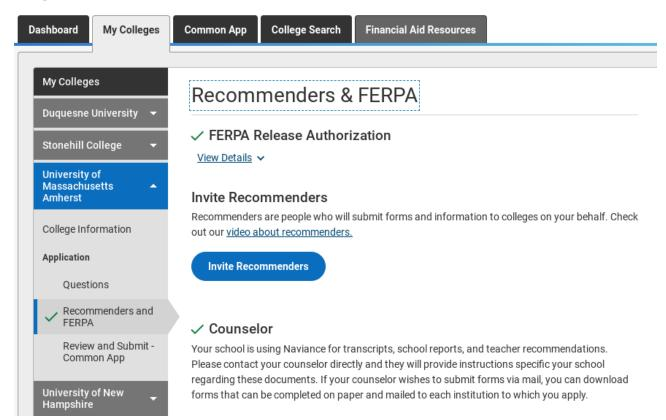
- Check off the first box to release your records to colleges.
- Waive your rights to review your letters of recommendations. Colleges prefer students check this off to give your application credibility to admissions

Release Authorization



Electronically
Sign, Date
and hit
Submit

Now your screen should look like this:

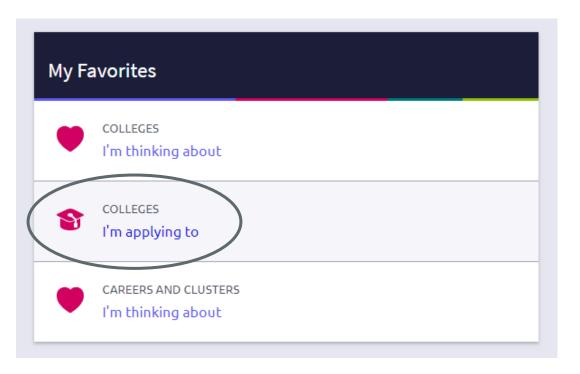


Linking CommonApp and Naviance

FHS sends your transcripts and Letters of Recommendation through Naviance, so Common App and Naviance need to be linked to ensure all the information ends up in one place.

*The next two slides explain how to link your Naviance and Common App accounts

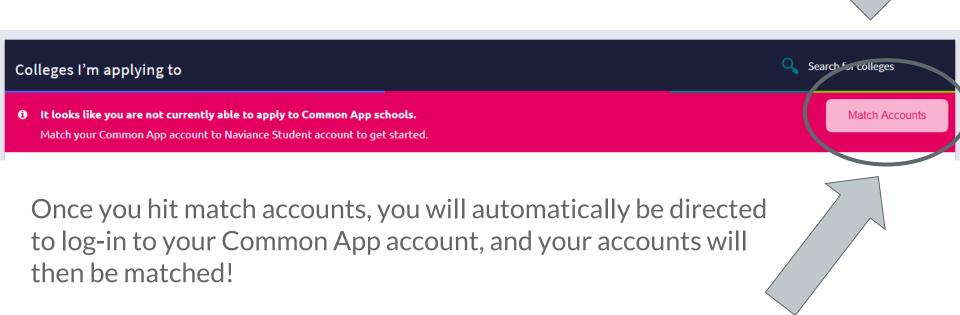
Step 1: www.connection.naviance.com/framingham



- Log in to the Naviance website at www.student.naviance.com /framingham
- Under "My Favorites" -Click on Colleges I'm applying to

Step 2: www.connection.naviance.com/framingham

Click on "Match Accounts"



BEFORE you request your transcript....

- Do you need a letter of recommendation from your school counselor?
 - This is typically listed in the Admissions section of a college's website
- If so, fill out the "Student Information Packet" found in your counseling office and then make an appointment with your school counselor
- You must meet with your counselor at least <u>15 SCHOOL DAYS</u> before your earliest application deadline

-FIND YOUR COUNSELOR BELOW-

Gold House:

Mrs. Khazai's students
Mr. Childs students

Green House:

Ms. Jones's students
Mr. Walcek's students

Blue House:

Ms. Donovan's students
Mr. Burrill's students

Silver House:

Mrs. DeSimone's students
Ms. Monaco's students

Welcome Academy:

Ms. McIntosh-Case's & Ms. Trayer's students

Student Success Center:


Ms. Borr's students

You're ready to request that your transcript to be sent to colleges!

- Sign off on the top that you completed the earlier steps of matching your Common App and Naviance Account, completing the FERPA and meeting with your counselor about your letters
- Fill in the names of your colleges
 - Some schools, such as UMass, have many campuses (ex: Amherst, Dartmouth, Lowell, Boston). Please indicate to which campus you are applying!
- Indicate whether you will be applying via the CommonApp, your college's website, Coalition app
- Indicate the type of admissions application (ex: Regular Decision, Early Action, etc.)























Important Dates for Requesting Transcripts

Transcript Request Form Due	Application Deadline
September 20 th 2023	October 15 th 2023
October 11 th 2023	November 1 st 2023
October 24 th 2023	November 15 th 2023
November 6 th 2023	December 1 st 2023
November 21st 2023	December 15 th 2023
December 4 th 2023	January 1 st 2024
December 15 th 2023	January 15 th 2024
January 4 th 2024	February 1 st 2024
January 25 th 2024	February 15 th 2024
February 2 nd 2024	March 1 st 2024

Frequently Asked Questions

1. How do I know if I need a Letter of Recommendation from my counselor?

You can find this information on the Admissions section of each school's website. If it does not list "Counselor Letter of Recommendation" or "Secondary School Report" as part of the application, then you do not need a letter from your counselor. Schools do not want extra letters, so do not send one if they do not require it.

2. What if the **four year colleges** to which I am applying to do not use Common App for their application or I choose to use the application on the school's website? Do I still need to complete all these steps?

Yes, you still need to do all of this and create a CommonApp account, even if you are not applying through CommonApp. You can use any school to fill out the education section, even if you don't plan to apply there. After CommonApp and Naviance are matched, you can proceed to apply via the school's website.

Frequently Asked Questions

3. I know I am only applying to Community College. Do I still need to do this?

You still need to fill out the transcript request form to make sure your final transcript is sent to your community college of choice. You <u>do not</u> have to match CommonApp and Naviance by creating a CommonApp account.

4. My CommonApp account says that FHS did not send my transcripts and it is well past my deadline! My college is emailing me! What should I do?

99% of the time, the college has already received your transcript from FHS. It often takes colleges a minimum of one to two weeks to recognize what they have received and update their systems. With any concerns, you should call the admissions office of the college directly to confirm submission of your materials.

Frequently Asked Questions

5. I sent my transcript before Term 1 grades were out and now some of my colleges are requesting my Term 1 grades. What should I do?

Term 1 Grades will automatically be sent to schools when available. This does not include teacher comments or midterm exam grades.

6. What about my Midyear grades? Will they be sent?

Your midyear grades (Term 1 and Term 2) will be automatically sent when they become available in February. This does not include teacher comments or midterm exam grades.

Need help with creating a CommonApp, linking your accounts, or submitting your transcript?



Come visit the College & Career Center (K002) to see Mrs. Erikson!